ANNUAL REPORT 2019

UNIT 56/12 O'RIORDAN STREET PO BOX 6402, ALEXANDRIA NSW 2015

BMXAUSTRALIA.COM.AU



88080



BMX AUSTRALIA ANNUAL REPORT 2019



OF CONTENTS **TABLE**

OFFICE BEARERS	4
MESSAGE FROM SPORT AUSTRALIA	5
CHAIRMAN'S REPORT	7
CHIEF EXECUTIVE OFFICER'S REPORT	8
DIRECTOR'S REPORT - PAUL CONNORS	10
DIRECTOR'S REPORT - DALE PERCY	11
DIRECTOR'S REPORT - KATRINA HARNWELL	12
COACHING REPORT - LUKE MADILL	13
MEMBERSHIP REPORT	14
NATIONAL EVENTS REPORT	16
MEDIA REPORT	23
STATE REPORTS	24
BMX ACT REPORT	25
BMX NSW REPORT	26
BMX NT REPORT	29
BMX QLD REPORT	31
BMX SA REPORT	32
BMX TAS REPORT	33
BMX VIC REPORT	34
BMX WA REPORT	35
FINANCIAL REPORT	37



OFFICE BEARERS

BOARD OF DIRECTORS

Chairman Director Director Director Director Director Director

STAFF

Chief Executive Officer National Events Manager Membership Coordinator Operations/Participation Manager Office Administrator Media Manager Media Coordinator

TECHNICAL COMMITTEE

Paul Connors (Chair) Chris Houghton Luke Madill

ELITE

High Performance Coach National Coaching Manager Development Academy Coach

LIFE MEMBERS

Abe Schneider Alan Youdell Andy Mellish Annie Haddon Barry Knight Carey Jennings Cheryl Vince^{*} Darren Alomes Paul Connors Dale Percy Katrina Harnwell Martin Brown Emma Bognar Cameron Murray

Martin Shaw Emily MacIver Daniel Spence Toni Hulme Sylvia Armstrong David Lyall Jackson Rickard

Wade Bootes Luke Madill Simon Anderson

Graham Arnold Julie Hays Luke Madill Ray Stanley Ross Fisher Sally Howie Lyndon Downing

Deceased

MESSAGE FROM SPORTS AUSTRALIA



JOHN WYLIE AM

Sport and physical activity has enormous influence on our nation's health, education, social, economic and diplomatic outcomes.

It's why Sport Australia and the AIS remain steadfast in our vision: to make Australia the world's most active sporting nation, known for its integrity, sporting success and world-leading sports industry.

Australia's commitment, outlined in the Australian Government's national sport plan, Sport 2030, is to reduce physical inactivity by 15 per cent. It's a huge challenge Sport Australia enthusiastically accepts. We are making significant progress and Sport Australia's programs are benefitting sport, as well as broader community health and wellbeing, including tackling issues such as obesity. Our partnerships with National Sporting Organisations (NSOs) remain fundamental, but we are also engaging more than ever with other networks to grow our sporting industry. Collaboration with physical activity providers, health, education and various levels of Government can deliver more for sport and all Australians.

This was highlighted in 2018-19 when Sport Australia, on behalf of the Australian Government, delivered \$150 million in new participation programs. The \$100 million Community Sport Infrastructure grants program is enhancing hundreds of grassroots facilities across Australia. The \$28.9 million Participation grants program is encouraging innovative programs that help break the down barriers to physical activity. The new \$22.9 million Better Ageing grants program is helping senior Australians 65 and older to get more active and socially connected.

Our national Sporting Schools program remains a key platform to address childhood inactivity and drive generational change. We have funded 7300 schools and recorded more than 5.2million attendances since its launch in mid-2015. We continue to look at ways to maximise the impact of Sporting Schools and link it with our work in physical literacy. By teaching our children to run, throw, jump or kick, we put them on the path to better lives. There is no success without integrity. We continue to encourage environments that are inclusive and welcoming. Increasing diversity in our industry is critical and we want to make sport the benchmark for a more equitable society.

All this work is emphasised by our national behaviour change campaign, Move It AUS. Our call to action is to 'Find Your 30' minutes of physical activity every day, and enjoy the benefits.

We are continuing to build the capability of the sports industry, addressing governance reform to bring out the very best in our sporting organisations. The One Management project looks at helping sports align their strategy, workforce and financial management.

The AIS, in partnership with the National Institute Network and National Sporting Organisations, is aligning Australia's high performance sport strategy too. The National High Performance Sport Strategy 2024 signals the first time all Federal and State/Territory sports agencies have signed up to a joint high performance strategy.

MESSAGE FROM SPORTS AUSTRALIA



JOHN WYLIE AM

In November 2018, the AIS announced an updated investment model for high performance sport and through this improved framework, Olympic, Paralympic and Commonwealth Games sports will benefit from a longer term approach to funding. Instead of annual grants to sport, for the first time the AIS is providing longer-term funding commitments to give sports more stability and certainty to plan ahead.

All of this work is important with the 2020 Tokyo Olympics and Paralympics drawing near, and the 2022 Beijing Winter Games and Paris 2024 beyond that.

Enhancing athlete pathways and athlete wellbeing are primary areas of focus for the AIS, and are keys to creating long-term sustainable success. We have embedded 20 Athlete Wellbeing Managers across National Sporting Organisations, and, working closely with the AIS Wellbeing and Engagement team, are delivering key programs and support from mental health programs, through to career guidance and connection to Australians at the community level.

The AIS is also leading collaborative sports research, applied technology and innovation initiatives including the Gold Medal Ready program, a unique partnership with the Australian Army to help athletes perform under pressure. From backyards to benchmark international events, we believe unquestionably in the power of sport and physical activity to reflect the very best in our culture and to be a powerful vehicle for change. Thank you for all you do for Australian sport and best wishes for the year ahead.

John Wylie AM Chair - Sport Australia



SPORT AUS

WORD FROM THE CHAIRMAN



DARREN ALOMES

I would initially like to thank our hardworking team of fellow Board Members and exceptional staff confidently led by Mr Martin Shaw, you make my task as Chair enjoyable and rewarding. Also great respect to and thanks to our members of our great sport BMX, thank you.

This year I have been to most BMXA National Series rounds and Australian National Championship engaging with the riders, spectators and officials, and if I do say it, this has been a humbling and engaging experience.

Great learning has been gained at these events, which in turn will be allocated to future events which are scheduled and in the planning.

It would be remiss of me to not mention the work of Mr Ethan Dooley and his team from 1300 Medic's for the support they have provided and will continue to provide at our National events – From critical care situations to minor issues the team from 1300 Medics have never faulted from being World Class and providing that standard. of care to all.

I was very lucky to be involved with our teams, Challenge and Championship, travelling to Zolder in Belgium this year for the UCI BMX World Championships. As teams we faired very well and the overall feedback I received from other international BMX delegations was their admiration of the Australian Teams, Staff and Spectators – well done all – once again we made a statement to the World how as Australians – we excel I can only wait for next years competition in Houston – USA.

Also the effort thatthe BMXA Management Team put in to support all of our riders and spectators waswithout doubt a true team effort, that was awesome to be a part of – thankyou. A lot of time for the last 18 months has been spent with the other cycling discipline's and Sports Australia working on the AusCycling proposal, to take to all of our members and clubs. It has been a huge time of listening and communicating with all facets of our community, working with the differing disciplines to provide a proposal that we feel will embrace our differences respectfully and bring us as a cycling community together as one. We want to do what we do now well better, while providing the infrastructure to ensure best practice in making the other things that we don't do particularly well now or in new and future challenges.

I think now in summary, our future challenges together in BMX are much better defined, and on a positive personal note it has been a good thing to sit down and think of what not only matters to the sport at a macro level, but to really focus on the micro issues that are important to us all, especially to those who matter most - you our member.

Thank you for allowing me to serve our sport.

Darren Alomes Chair BMX Australia

WELL 1 YEAR IN AND WHAT AN EXCITING AND FAST PACED EXPERIENCE!

CEO'S REPORT MARTIN SHAW

The past year has once again been a busy time for BMXA Australia, with progress made on many fronts while also committing significant time and energy to examining the best long-term structure for BMX to ensure it remains well placed to grow in an increasingly complex sporting landscape. As with any year, the positive outcomes for the sport are a result of the hard work of many people from every level of the sport and we are thankful for their efforts to keep BMX on the right track and moving forward.

The biggest issue for BMX, and the other cycling disciplines, this year was the AusCycling project. This was a combined effort of the three cycling nationals sporting organisations, BMX Australia, Mountain Bike Australia and Cycling Australia, to examine the best governance structure for cycling in the country, so that it would not just keep its head above water but actually flourish. The project was supported by Sport Australia. The model that is being put forward aims to reduce the number of cycling organisations in the country from 19 to 1 national organisation with offices and staff in each state. The proposal represents a significant shift in the way all cycling disciplines are managed in Australia and I acknowledge that some members will feel some nerves with the proposal. However, I would like to stress that the **BMX** representatives on the Steering Committee have worked hard to ensure that BMX will be treated with respect in any merger and BMX will be an important part of the merged entity. Of course, any such change will only happen with the support of a majority of our members and at the time of writing the voting process at state level will shortly commence. The view of the member clubs will be respected, whether in the affirmative or negative and the board of BMXA will act accordingly.

Once again, this year the office staff have worked hard to service our members in the best possible way and have been looking to continue the work of recent years in automating as many of our systems as possible. This move away from paperbased systems presents not only time savings in the administration of the sport but also makes it easier for our members to keep their membership and accreditations up to date. The move to virtual membership cards on mobile phones for all members and the enhancements on the BMXA app have been well received and we are currently working on bringing our coaching course theory module online in 2020, which will be another great step forward, allowing prospective coaches to do the theory component of the coaching courses in their own time.

This year we have been fortunate to access some extra funding through Sport Australia to help with the development of several areas of our sport. As a result of the Sport Australia Move It AUS Participation Grant clubs will have the opportunity to seek grants to help conduct introductory programs for females, while a number of coach development opportunities will be made available to coaches in 2020. We trust that these will supplement the amazing work being done at club level to help grow the sport.

We were pleased to be able to successfully run our National Series and National Championships events again this year. The National Championships was held in Shepparton in May, thanks in part to some wonderful support from the Victorian State Government and the Greater Shepparton City Council. This year's event included our usual classes but also saw the introduction of the Pro Spectacular, which brought together our Sprocket Rockets and Pro riders in a way that gave our young riders the chance to get up close and personal with their heroes while showing the great support the Pro's have for the next generation of BMX'ers. In the Elite classes, Izaac Kennedy took out his first Elite National Championship, while Leanna Curtis added another National Championship to her impressive resume.

CEO'S REPORT MARTIN SHAW

The National Series had an event conducted in each state/territory (except for Victoria, the host state of the National Championships). While the racing was great, our entry numbers were down in comparison to the previous year, indicating that the current structure may not be resonating with our membership base. We will need to review our national events structure, and if necessary, make some changes, to ensure it is meeting the needs of both the members and the organisation. Regardless of entry numbers, the team of staff and volunteers that put on the events did an amazing job again this year, ensuring each event was professionally conducted and gave the riders an enjoyable event. National Events Manager, Emily Maclver and National Officiating Director, Paul Connors worked smoothly with the host clubs and the team of volunteer officials to conduct a series of great events. Well done to all.

While on the subject of events, we are looking forward to early 2020 when Australia will host two World Cup events. With crucial UCI ranking points on offer and countries working hard to qualify for the Tokyo Olympics we are confident that the events will attract the best riders in the world to Australia. It has been many years since Australia hosted an event of this calibre and we are thankful for the Greater Shepparton City Council and the Bathurst Regional Council for their commitment to hosting these events. It will provide our members with a great opportunity to see the world's best riders in our own back yard and I am sure it will be well attended.

Our communications team has once again provided the members and general public with an amazing service throughout the year. They work hard to keep everyone up to date with what is happening in the sport, providing weekly wrap ups of racing around the country, human interest stories from clubs throughout Australia and the normal news from BMX Australia. They are the first to provide news of our country's riders at international events, often staying up to the wee hours of the morning to ensure you had the World Cup news as you woke up in the morning. I thank them for their efforts and hope you have enjoyed reading their news. There are many people to thank for keeping the sport moving forward this year. To the many club volunteers that help to run local clubs and get our members on the track, I would like to record our thanks for the work you do. It is a special person that takes on the responsibility of ensuring that other people enjoy their participation in the sport and without the efforts of thousands of volunteers across the sport BMX would not have had as successful a year as it has. Thank you for your efforts.

I would also like to thank the Boards and staff of the State and Territory Associations. It has been a year full of robust discussions, especially around the AusCycling proposal. While not everyone agreed on every aspect those discussions were always respectful and came from a desire to ensure the best outcomes for our members. Thank you for your work at state level and your contribution to the sport. I should also record my thanks to the Board and staff of BMX Australia. The staff work extremely hard and are always looking for ways to improve our service to the members. Thank you for your dedication to BMX and the contribution you have made over the past year. To Darren Alomes and the Board members, thank you for taking on the difficult task of providing oversight and guidance for the direction of the sport. Regardless of the outcome of the AusCycling proposal, BMX has some interesting times ahead. I look forward to seeing where the sport is at in another 12 months.

Martin Shaw Chief Executive Officer

DIRECTOR'S REPORT PAUL CONNORS



2019 has been a very busy and exciting year for BMX form a National Perspective. For the second year we had a National Series that has had events that have covered all four corners of this great country. Not only have we been to every state and territory with the National Series, the events were very much inclusive events offering classes across all categories of riders.

The 2019 National Championships saw the BMX community heading back to Shepparton BMX Club. Again, there were a healthy number of volunteer officials who assisted with running the 2019 BMX National Championships in Shepparton and without these people the event would not have been the success that it was. On behalf of the Board of BMX Australia I would like to thank each and every one of our members of the volunteer army. A great job WELL DONE and a huge THANK YOU.

The 2020 National Series planning process has already commenced, given the costs associated with running a National Series event a revised format that will include only 5 stages throughout 2020. There has also been a significant review on cost structure along with the racing format being reduced to 1-day events. Given the number of Superx events planned for 2020 and in addition to the Continental Championships which will be held during the week of the National Championships, the 2020 National Series will not include any UCI events.

At the date of this report the National Technical Committee are in the process fo reviewing the 2020 BMXA Rule Book. There have been a number of suggestions for rule changes from the respective State Boards. In addition to these suggestions, the BMXA National Technical Committee held a meeting with a number of mature age riders during the 2019 National Championships in Shepparton. During this meeting a number of suggestions were discussed including age bracket for classes offered for riders over the age of 30 and the number of designated masters classes. The meeting was very productive and a number of the suggestions will be included in the 2020 BMXA Rule Book. We have enjoyed a great year in terms of the number of volunteers continuing to put up their hands to assist. As we know a "volunteer is the most valuable resource within our sport and without these people our sport would not survive"

In this FY year there has been number of State Level Commissaries Courses and a National Commissaries Course which was held during the 2019 National Championships.

I would like to acknowledge and thank BMX Australia staff members, Martin Shaw, Toni Hume, Sylvia Armstrong, Daniel Spence and Emily MacIver. Without the support of this talented team of people we would not be able to deliver the support and service levels to the BMXA community.

Yours in the Sport of BMX

Conroro

Paul Connors National Officiating Director

AS WE KNOW A "VOLUNTEER IS THE MOST VALUABLE RESOURCE WITHIN OUR SPORT AND WITHOUT THESE PEOPLE OUR SPORT WOULD NOT SURVIVE"

DIRECTOR'S REPORT DALE PERCY



2019 has been another busy year for the sport of BMX.

The BMX Australia Board, CEO, and staff have spent a considerable amount of time examining how to best provide support and services that benefits the membership while developing an attractive asset for Government and Sponsorship. Throughout the AusCycling proposal, it is evident how passionate the BMX community is, and how proud the BMX community is of its strong culture.

Throughout 2019 I have been working closely with Luke Madill – National Coaching Manager and Cycling Australia High Performance. 2019 was a positive year with more communication between entities, collaboration with development camps, with both BMX Australia and Cycling Australia working together at major International events. These positives will certainly see more momentum with rider and coach development leading into 2020 and beyond.

In 2019 I was fortunate to attend major events. The 2019 National Championships saw the BMX community travel to Shepparton, Victoria. The endless effort between all stakeholders allowed for a successful event with plenty of exciting competition. It was great to have the Australian BMX Hall of Fame promoting the rich history of Australian BMX.

I would like to acknowledge Emily MacIver, previous Event Manager for her contribution to the sport BMX.

2020 will see UCI BMX World Cups held in Bathurst, NSW and Shepparton Victoria. These events will be used as a qualifier for BMX riders leading into Tokyo 2020 Olympics. This will put a global spotlight on BMX in Australia and will have a positive impact on the local economy. Without the support of State and Local Councils, this would not be possible. Personally, I have enjoyed my time with BMXA over the past four years. During this time there has been significant change as the sport continues to evolve. Should I be re-elected, I look forward to contributing to the sport of BMX. I would like to acknowledge and thank the current BMXA Board and BMXA Staff. Without these great people, BMXA would not be able to deliver the support and service to the BMXA membership.

Dale Percy Director



DIRECTOR'S REPORT KATRINA

KATRINA HARNWELL

2019 has been a busy year for Finance. Our events have been well run with healthy attendance. Feedback from our members has been positive and interesting. We will focus on ensuring these events are self-funded and tightening the budgeting around them. The events company, which had been a separate entity has been rolled into BMX Australia which will help to simplify the accounting and reporting for the organisation going forward. There will be some further work to ensure we are keeping a keen eye on the financial results for our events going into 2020.

Our result for the 2019 year was a profit of \$85,681 in comparison to 2018 Loss \$65,468 and there has been continued emphasis on expenses and finding savings for both the administration of BMX and the running of events. BMX was also fortunate to be awarded a grant which is able to be used to expand programs for participation, coaching and pathways. Expenses which have increased over the year are insurance, staff costs and our digital and TV expenses used at our events and for marketing and promotion. Our balance sheet looks stronger compared to 2018 and this again allows us to support the initiatives in play for the organisation in the upcoming year.

There is much change afoot with time taken at Board level and for our CEO around the AusCycling proposal. We will endeavour to improve processes, service and outcomes for our membership and look forward to 2020 with anticipation. I want to thank the staff and CEO for their fantastic efforts this year and also the Board for their support and counsel. I look forward to working with you all over the 2019/20 year.

Katrina Harnwell Director - Finance





COACHING REPORT LUKE MADILL



2019 saw the continuation of the Coaching Seminars at the National Series rounds. These seminars have had a healthy following and updated material has been welcomed from the coaches attending. There is still a push for the States to start running these sessions within their State.

World Championships saw lower numbers then predicted and a lot of new faces to the World Championship scene. I feel Australia witnessed the strength and depth that the Europeans have in BMX. This identified the importance for our country to unit and work together to develop our riders.

BMXA was successful in our grant submission to support the upgrading of our coaching courses to move online. This process has already begun.

Further funding was also granted to develop more coaching videos which will continue to educate and guide our coaches. These videos are now being used in the Club and State coaching courses.

The 2020 Athlete Categorisation selections are finalised, and the following riders have been selected.

Matt Krasevskis Joshua Mclean Izaac Kennedy **Brandon TeHiko** Shane Rosa Nathaniel Rodway **Oliver Moran Jack Davis Mathew Tidswell Corey Taylor Tom Tucker** Jordan Callum **Desree Barnes** Ashlee Miller **Paige Harding Shannon Petre**

(Elite) Developing (Elite) Developing (Elite) Developing (Elite) Developing (Elite) Developing (Elite) Emerging (Jnr Elite) Emerging (Jnr Elite) Emerging (Jnr Elite) Emerging (Jnr Elite) Emerging (14 Boys) Emerging (15 Boys) Emerging (Jnr Elite) Emerging (Jnr Elite) Emerging (16 Girls) Emerging (16 Girls) Emerging

Training camps for the 2020 World Cups in Shepparton and Bathurst have been locked in. These training sessions will be open to all BMXA riders wishing to compete in the World Cup rounds. This will provide development opportunities and promote confidence in our riders attending these events.

Continued support from Simon Anderson with TAP riders and Danny Kolsky providing strength and conditioning services has been welcomed.

Looking forward to an early and compact start to the 2020 season.

Luke Madill National Coaching Manager



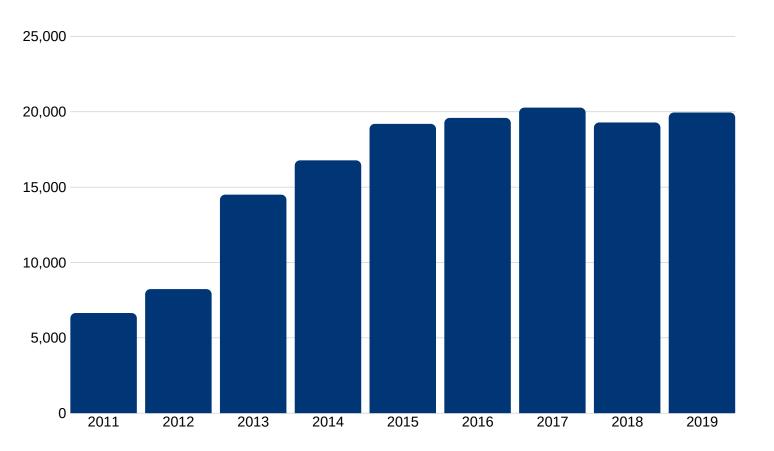
MEMBERSHIP REPORT



1. REPORT OF ALL MEMBERSHIPS THIS FINANCIAL YEAR

State	4 Month - Open	4 Month - Sprocket	4 Month Licence	BMX Mini Wheeler	Open	Sprocket Rocket	Club	4 Month - Freestyle	Freestyle BMX	International Rider	MTBA CA Upgrade	Participation	Volunteer	Grand Total
ACT	83	50	13	21	74	30		11	6		3	30	27	348
INT								1		92				93
NSW	481	316	118	250	1165	378	11	12	4		14	914	423	4086
NT	114	71	46	88	302	134	9				7	272	101	1144
QLD	1104	709	250	326	1620	576	34	6	7		47	703	750	6132
SA	252	138	39	57	321	104	3	1			7	111	158	1191
TAS	66	34	3	21	125	38	2		1		1	47	57	395
VIC	552	304	89	115	668	204	3	13	4		18	365	271	2606
WA	566	457	76	337	972	392	8	5	1		6	599	517	3936
Grand Total	3218	2079	634	1215	5247	1856	70	49	23	92	103	3041	2304	19,931

2. MEMBERSHIP COMPARISON



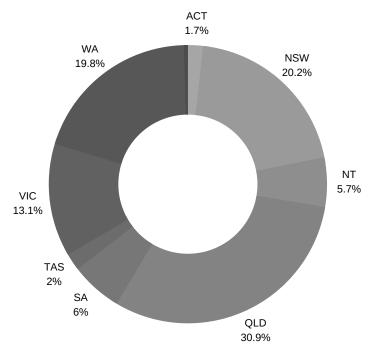
MEMBERSHIP REPORT



3. POINT OF TIME NEW MEMBERS THROUGH THIS FINANCIAL YEAR -2018 / 2019

State	4 Month - Freestyle	4 Month - Open	4 Month - Sprocket Rocket	4 Month Licence	BMX Mini Wheeler	Club Fr	eestyle I	MTBA CA upgrade	New Zealand - Intl Rider C)pen	Other - Intl Rider	Ride in2 BMX	Ride in2 BMX NS	Sports Camp	Sprocket Rocket	UCI - Intl Rider	Volunteer	Grand Total
ACT		7 63	2 30	13	21		6	3		57		18	1	4	24		27	273
INT		1							61		2					24		88
NSW		9 330) 194	114	221	10	3	13	2	955		349	331	83	282	1	421	3318
NT		80) 41	40	70	9		7		242		211	43		108		99	950
QLD		6 736	i 432	232	291	33	7	45	1	1397		406	245	7	443		744	5025
SA		159	91	31	52	3		5		281		43	57		83		156	961
TAS		47	18	3	18	2				106		41	5		32		56	328
VIC	1	3 343	196	88	107	3	4	18		547		312	7	1	156		267	2066
WA		5 380	j 289	75	312	8	1	6		835		321	161	5	298		513	3215
WA												1	2		1			4
Grand To	al 4	1 214	1291	596	1092	68	21	97	64	4420	2	1702	852	100	1427	25	2283	16228

4. STATE BY STATE







EMILY MACIVER

NATIONAL SERIES

The BMX Australia National Series had a new look and feel in 2018, with seven rounds of competition conducted over two days. The latter half the year wrapped up with rounds at Nerang BMX Club (QLD) in July, Cross Keys BMX Club (SA) in August, Tuggeranong BMX Club (ACT) in September, before the final round at Launceston BMX Club (TAS) in October. Clothing apparel brand Bad Boy jumped on board in late 2018 as the naming sponsor of the National Series and National Championships with the series becoming known as the 2019 BMXA Bad Boy National Series.

Following a review of the National Series at the end of 2018, feedback from riders was that there was not enough racing over the course of a weekend to make it attractive. As such it was decided to increase challenge racing to four motos plus finals to provide riders the opportunity for more racing over a weekend. UCI events also incorporated a superclass round on the Saturday to give pro riders the opportunity to compete both days. NT, SA and TAS stages were also been reduced to one day to account for the smaller numbers competing in these locations. The series also reduced the minimum number of rounds for rider eligibility to 1 round.

Unfortunately, the change has not seen number increase with NSW and NT stages both seeing a decline in numbers. Despite improved messaging and targeted videos for local riders, local attendance continues to be low and the series structure is failing to attract the required numbers to make it sustainable. The misconception that it is a 'national event' and is only for 'good' riders, along with the perception you need to compete in every round also seems to deter riders from competing. BMX Australia will be undertaking a full review of the National Series for 2020 with a revised event structure likely.



Aside from the lack of numbers, the National Series events ran incredibly smoothly thanks to the outstanding team of BMXA staff and officials who were on hand to assist. After a full cycle of events in 2018, the team knew their roles from beginning to end and confidently delivered quality events with minimal incident. Their commitment and professionalism is a credit to them and their support is invaluable in the conduct of national events. A big thanks to Daniel Spence who stepped up on a number of occasions during the year to run national series events. He did a great job and should be congratulated for his efforts.

An entry breakdown from the last financial year follows:

NATIONAL EVENTS REPORT EMILY MACIVER



BY CLASS/GENDER 2018 NATIONAL SERIES – ROUNDS 4-7

	22	2-22 July 20	18	18-19 August 2018			15-16	i Septembe	r 2018	20-Oct-18			
	NERANG			CROSS KEYS			TU	IGGERANO	NG	LAUNCESTON			
	Male	Female	Total	Male	Female	Total	Male	Female	Total	Male	Female	Total	
Sprockets	37	16	53	33	4	37	12	41	53	17	2	19	
Challenge	322	125	447	222	67	289	283	88	371	127	37	164	
Masters	11	8	19	6	4	10	11	7	18	1	1	2	
Junior Elite	23	12	35	N/A	N/A	N/A	N/A	N/A	N/A	N/A	N/A	N/A	
Elite	27	13	40	N/A	N/A	N/A	N/A	N/A	N/A	N/A	N/A	N/A	
Superclass	N/A	N/A	N/A	28	14	42	26	11	37	18	7	25	
TOTAL	420	174	594	289	89	378	306	147	479	163	47	210	

BY CLASS/GENDER 2019 BMXA BAD BOY NATIONAL SERIES – STAGES 1 – 4

	16-17 February 2019			2-3 March 2019			13	-14 April 20	19	29-Jun-19		
		SYDNEY			WESTSIDE			IPSWICH		SATELLITE CITY		
	Male Female Total		Male	Female	Total	Male	Female	Total	Male	Female	Total	
Sprockets	46	7	53	33	6	39	22	9	31	17	6	23
Challenge	352	107	459	199	67	266	283	126	409	112	28	140
Masters	12	4	16	5	0	5	16	5	21	3	1	4
Junior Elite	N/A	N/A	N/A	11	4	15	16	5	21	6	2	8
Elite	N/A	N/A	N/A	15	4	19	17	8	25	6	3	9
Superclass Sat	30	11	41	25	16	41	37	18	55	N/A	N/A	N/A
Superclass Sun	31	14	45	N/A	N/A	N/A	N/A	N/A	NA	N/A	N/A	N/A
TOTAL	410	118	614	288	97	385	391	171	562	144	40	184

EMILY MACIVER



PENRITH FRANKSTON SAT CITY NERANG CROSS KEYS TUGG'NG LAUNCESTON ACT NSW NT QLD SA TAS VIC WA I'NAL TOTAL

BY STATE 2018 NATIONAL SERIES: ENTRIES BY STATE

2019 BMXA BAD BOY NATIONAL SERIES: ENTRIES BY STATE

	SYDNEY	WESTSIDE	IPSWICH	SAT CITY
ACT	23	2	6	2
NSW	353	37	114	24
NT	5	6	7	95
QLD	80	21	308	19
SA	31	11	17	10
TAS	4	2	2	5
VIC	97	16	56	17
WA	14	287	28	13
I'NAL	4	3	22	0
TOTAL	611	385	560	185



EMILY MACIVER

2019 BMXA BAD BOY NATIONAL CHAMPIONSHIPS

Riders from every state and territory descended upon Shepparton BMX Club from May 20 - 25 for the 2019 BMXA Bad Boy National Championships. The event this year also incorporated the inaugural BMXA Pro Spectacular on the Wednesday to kick start the racing action..

There were 1446 entries (1164 riders) for the National Championships with strong support from across the country, in particular NSW, QLD and VIC. There were 57 classes from Sprockets through to 50 plus years and Masters, along with Men's and Women's Elite and Junior Elite classes.

The 2019 BMXA Bad Bay National Championships incorporated the inaugural Pro Spectacular on the Wednesday which was open to Superclass and Masters Riders with the chance to win some great prize money. 54 Superclass riders and 13 Masters riders competed in the event which also incorporated the Sprocket (under 8 years) buddy system, where Sprockets were paired up with a pro rider for the afternoon. The Sprockets had the opportunity to meet their rider prior to racing with the 16 Superclass finalists (8 men and 8 women) sharing a lap around the Shepparton track with their newest fan after the event's final. The initiative aimed to inspire the next generation of riders by providing them the opportunity to interact with the best riders on the track. The feedback received from the Superclass and Sprocket parents alike was extremely positive and the initiative was hailed a great success.

With an array of accommodation options for varying budgets, supermarkets, restaurants and amenities close to the track, along with tourism opportunities for visiting families, Shepparton was a great location for the National Championships. The facility itself was well equipped for an event of this nature and had sufficient space for spectator viewing, pro shops, food vendors and event village.



Adjoining facilities were also utilised including the velodrome for staging and pit tents, the scout hall for officials and the soccer pavilions for registration. The close proximity of these facilities was beneficial for event operations. With Shepparton's addition of the 8m hill, the track also provided our Elite riders the opportunity to compete on a World Cup standard track, which helps give them the experience when competing on the world stage.

The livestreaming of the National Championships generated a total viewership of 125,464 with an average session duration of 00:05:17. Saturday was the peak day with 29,915 views closely followed by Friday with 29,816.

Viewership by Day

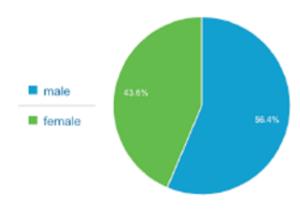
Thursday	Friday	Saturday
26,253	29,816	29,915

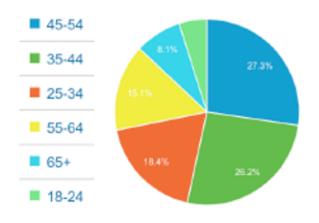


EMILY MACIVER

2019 BMXA BAD BOY NATIONAL CHAMPIONSHIPS

A total of 41 countries were reached and there was an even spread across male and female viewers. Age demographic was split predominantly across the 45 - 54, 35 - 44 and 25 -34 brackets.





The team from Sportscomm also produced awesome content for the website and social media which helped the event gain significant media coverage locally, nationally and internationally. This should not only help to boost the national championships exposure, but the sport of BMX in general.

The event was hailed a great success, however this would not have been possible without the support of the Victorian State Government, Greater Shepparton City Council and Shepparton BMX Club. Additionally, the BMXA Staff and team of officials and volunteers that worked long hours in the lead up to and during the event, were pivotal in ensuring that the event ran smoothly.

Thank you to everyone involved.





EMILY MACIVER

BMXABAD BOY National Championships: Entry Numbers ENTRIES BY GENDER/CLASS

	Male	Female	Total
Sprockets	54	21	75
Challenge	914	351	1265
Masters	24	11	35
Junior Elite	22	6	28
Elite	37	6	43
TOTAL	1051	395	1446

ENTRIES BY STATE

ACT	NSW	NT	QLD	SA	TAS	VIC	WA	TOTAL
26	343	29	318	161	23	378	168	1446
2%	24%	2%	22%	11%	1%	26%	12%	100%



EMILY MACIVER

2019 UCI BMX WORLD CHAMPIONSHIPS – ZOLDER, BELGIUM

Team Australia had 108 riders along with a management team including Darren Alomes, Paul Connors, Cameron Murray, Dale Percy, Emma Bognar, Luke Madill, Daniel Spence and Emily MacIver head to Zolder, Belgium for the 2019 UCU BMX World Championships from 23-27 July 2019. In some of the most trying conditions including 40 degree temperatures which saw racing suspended on one of the days, the Australian team performed well bringing home 8 medals including 3 gold, 2 silver and 3 bronze, along with 11 worlds plates. The management team worked extremely well together to support the Australian team over some very long and challenging days. A big thank you to all involved including Michael Tucker who stepped in as the team mechanic at short notice.

A big congratulations to the following riders:

MEDALISTS

- Thomas Tucker: GOLD (14-boy's)
- Abbey Richards: SILVER (14-girl's)
- Noah Elton: BRONZE (13-boy's)
- Oliver Moran: SILVER (junior elite men's)
- Thomas Tucker: GOLD (13-14 boy's cruiser)
- Portia Eden: GOLD (12 & under girl's cruiser)
- Callum Howarth: BRONZE (13-14 boy's cruiser)
- Tahlia Marsh: BRONZE (13-16 girl's cruiser)

FINALISTS:

- Anthony Dean: 6th (elite men's)
- Saya Sakakibara: 7th (elite women's)
- Jamie Truran: 5th (35 & over men's)
- Isabella Schramm: 4th (14-girl's)
- Ian Orr: 5th (14-boy's)
- Cameron Gatt: 4th (11-boy's)
- Stephanie Alexander: 6th (10-girl's)
- Amelia Stichbury: 7th (9-girl's)
- Molly Williamson: 8th (9-girl's)
- Cameron Gatt: 8th (12 & under boy' cruiser)
- Letitia Weatherhead: 8th (40 & over women's cruiser)



MEDIA REPORT DAVID LYALL



During the last 12-months Sports Communication Australia (SCA) has completed its fifth year as BMX Australia's (BMXA) Media and PR consultant.

In order for SCA to deliver a premium service, at least one member of the SCA team is in the office with BMXA staff weekly and is available seven days a week.

The main roles of SCA, on behalf of BMXA, during 2019, were:

- to report on BMXA organised events and other events contested by our members
- promote the sport via traditional and social media channels
- produce the weekly eDM The Dirt
- produce the monthly club based eDM The Clubhouse and launch The Official and the Inside Coach
- produce comprehensive digital coverage from the BMXA National Championships, including every final
- produce comprehensive digital coverage from every round of the BMXA National Series, including every final
- promote both internally and externally the Ride In2BMX program, including digital advertising
- management for BMXA's website and owned digital channels (Facebook, Instagram, Twitter and YouTube)
- content production for BMXA's website and owned digital channels
- liaison with key stakeholders around sponsorship and events

Over the last 12 months SCA has been able to provide all of these key roles as well as directing BMXA and its stakeholders on crisis management, media strategy and content marketing strategy.

Along with the BMXA Participation Manager, SCA continued to implement the Ride In2BMX program on BMXA's owned channels including paid and targeted Facebook and Instagram advertising We continued to grow our engagement with 'grass roots' media outlets in local and regional continued, especially during state, national and international competitions. This has been combined with sustained state and national media coverage in main stream news, print, radio and online television.

Throughout 2019 SCA continued to provide written and video content from the BMXA National Series. The highlights included:

- An average of 37 videos produced per round
- An average of 124,000 video views on Facebook per round, as well as a considerable number of views on Instagram, Twitter and YouTube.
 Other highlights included:
- An average of website 22 articles published per month
- An average reach on our social media content of 259,044 per month

As well as providing the National Series digital content, SCA will continue to report on all BMXA events and competitions as well as the national teams.

SCA would like to acknowledge the support of the Board and staff of BMXA, the national coaching and management staff and the riders and their families that we deal with on a daily basis.

Dave Lyall Managing Director Sports Communication Australia





STATE REPORTS 2019



ACT STATE REPORT SHAUN HOOPER



I feel ACT BMX is a little different than the other governing bodies as we only have two clubs to oversee, in which I'm hoping this will enable closer contact with each club in their development and ensuring their compliance with the BMXA rules.

Our board structure has remained the same as last year which has helped to build on relationships moving forward, as you would be aware we are in full support of the Auscycling concept and look forward to seeing this model progress.

Our major event for the year was our

Championships, this year it was held at the track in Kambah hosted by the Tuggeranong BMX Club. We ended up with over 550 entrants which has been the highest number for quite a while. In order to make the event the success that it was one of the main focuses early on in the planning phase was to engage sponsorship to allow us to focus on the actual running of the event and not getting hung up on the financial side of things, this was achieved and the event was run successfully whilst making a profit.

These events can't be run without the tireless help of volunteers and we are no exception to this, we were fortunate enough to have a committed team in place across both clubs and ACT BMX. The focus for next year's Championships will not change a lot with the exception of it being combined with the National Series over the Anzac weekend, we feel this will be a great success and boost numbers in both events.

We provided financial assistance to 7 of our riders who headed to the World Championships this year representing Australia, this was something we had been talking about as a board for a while in what ways we could give back to the member and felt this was a perfect opportunity to do that, we will be looking at doing the same next year as it was very well received by all.

The main emphasis for myself as the lead of ACT BMX is ensure that both clubs are running in accordance with BMXA's rules, with the main attention being placed on ensuring that both clubs have sufficient accredited volunteers in place to run their events. The other focus will continue to be the coaching and development of our riders, both clubs are very active in this and I feel it is extremely important for this to grow and develop with the increasing membership base of both clubs.

Coaching has been going extremely well at both clubs with three sessions being held weekly, this a very strong focus of not only ACT BMX but both clubs. If it wasn't for the tireless efforts of the volunteering coaches giving up their time we wouldn't be able to achieve what we are only a weekly basis, generally all sessions are booked out with a waiting list. This drives the need of getting more coaches in across the board which we have been pushing, we recently run a coaching clinic at the Canberra club which was well attended.

ACT BMX will continue to assist both clubs in whatever way we can to ensure what I have mentioned above comes to fruition.

We have also been very active on increasing our social media profile to get the ACT BMX brand out there, in the short time since being involved this has grown immensely, just the simple act of sharing other bodies communication has had a big effect, with the current forms of communication that we are portraying I feel we have a much better engagement with our members and other similar organisations, we have received nothing but positive comments regarding this. Continuing on the ACT BMX branding, we have made shirts for all of our members attending this year's NSW State Titles, we are hoping that this really makes us stand out as a unified outfit along with bringing both clubs together.

The Canberra BMX Club are only a few weeks away from hosting the National Series with all preparations going to plan in what should be a great event.

In summary ACT BMX will continue to work on improving our brand and focusing on the coaching and development of all our riders with a special emphasis being placed on the 8 - 14 age bracket.

Thanks in advance and please don't hesitate to contact me directly to discuss any further if required.

Regards,

Shaun Hooper ACT BMX Executive Director



NSW STATE REPORT MARTIN WARD



OVERALL

The 2019 Board of BMX NSW is arguably the best we have seen with each director having clear portfolios and the autonomy to make them successful. Excellent collaboration, effective communication, great teamwork, a strong focus on quality and a desire to do the best for our members underpins the successful experiences produced by BMXNSW throughout the year. Good documentation and succession planning means subsequent state organising bodies will be able to build on the work done to date.

THE BOARD OF BMX NSW

Executive Director

Mel Chambers: Strong governance/administration focus, highly organised and effective way of working. Open, approachable and determined to help clubs work through challenges they may have.

Events Director

Sarah Davis: Raised the bar on the quality and production of events and ceremonies throughout the year. She puts a huge amount of time into the presentation and delivery of awards, trophies, dinners, programs. A massive success has been the introduction of quality and affordable merchandise for the State Titles.

Rep Team Director

Peter Jaehne: The success of the Junior Test Team program rests entirely on the vision, drive and organisational skills of Peter. His attention to detail, implementation/delivery of processes coupled with the strong relationship built with BMX New Zealand has made an amazing product creating awesome experiences for riders and parents alike.

Marketing Director

Alex Bainy: Secretary of the Liverpool club for many years, has great experience in the creation and submission of grant applications for clubs. Highly knowledgeable in governance and brings a pragmatic approach to dispute resolution. **Racing Director**

Bluey Seaton: Driving force behind our successful events. Impeccable timekeeping and race directing skill, he is the reason why BMX NSW races always start at 10:00 on the dot. Phenomenal amount of work behind the scenes to ensure all race events run smoothly and efficiently.

Finance Director

Michael Craig: Effective management and processes around the BMXNSW finances. Over the past couple of years has improved the revenue distribution to clubs from race fees and increased the funding for the State Team.

Officiating Director

Ian Pitstock: Newest member of the board, has filled a huge void we had in this space. Working very closely with BMX Australia to standardise Officiating and line up with the National guidelines. Facilitation of level 2 officiating courses with good engagement. Built a solid team of officials

OFFICIATING

NSW board re-adopted the policy of only team and club representative's being able to approach officials at a race meeting as well as a zero tolerance to abuse from riders or parents. The response from that decision was immediate and very positive there has been a noticeable calm at the rest of the events after that and no officials were confronted by abuse.

BMXNSW has also started monitoring how many officials from individual clubs we get and are in the process of informing clubs that they are required to encourage the recruitment of officials to represent their club. This has been a great success - we had a good number of state level course attendances, 17 in total. We are currently in a good position for officials for States Titles and 2020 racing.

COMPLIANCE AND GOVERNANCE

There has been a strong focus in 2019 on our new riders. We are constructing a simple, effective yet concise document that provides a stepping-stone into BMX racing without confusing new members. One of the key tools underpinning the way we work has been the collaboration tool Confluence. All of our meeting notes, decisions, governance, key documentation, how-to's etc are all stored on Confluence and easily accessible. The use of the tool has been extended to clubs and we are now building up a fantastic repository of information. knowledge and history about BMX in NSW. Club Compliance has also been a big topic this year, having clubs responsible for uploading their own documents and information that is required by the state and also by BMX Australia. Much has been achieved and there is so much more to do.



NSW STATE REPORT MARTIN WARD

EVENTS

2019 has been another busy year for the BMXNSW Events portfolio. The focus this year has been to fine-tune the big changes implemented in 2018 and look for efficiencies across the program, particularly with the suppliers that provide our event trophies, merchandise and jerseys. The success of last year's end of year awards dinner has been reflected in the 2019 numbers with an additional 80 tickets sold to take the dinner numbers just shy of 400. This is a result of the changes to the BMXNSW rider recognition program in 2018, following feedback from our membership base that they enjoy the pride that comes from being recognised for their efforts (more rewards = more participation). The BMXNSW States merchandise has been a success again this year, following the decision by BMXNSW to engage a merchandise designer and release range via an online store in the lead up to States.

MARKETING

2019 has seen another year focused on supporting clubs with their grant applications. Support letters were provided for six NSW Clubs to support recent grant opportunities. Our Marketing page has been updated with information designed to assist clubs to obtain sponsorship's, write successful grant applications, marketing strategies and other information about club governance.

BMX NSW will again provide this service in 2020 to assist clubs in generating secondary forms of income to fund projects for clubs and to promote your club within your local community. We will continue to liaise with state sporting organisations to ensure that we maintain high standards of governance and that our policies are up to date with Australian sporting sector requirements.

RACING

Significant changes were made to the calendar for 2019, the number of State events was reduced from sixteen to nine and only a State series was run, there were no Opens this year. The base structure where clubs were guaranteed a State event every year has been replaced with a structure where clubs need to show they are ready for a State event. This readiness includes, amongst other things, capability to run an event from a physical and financial perspective and also adherence to correct governance.

The revised calendar has been a success with over 500 riders at every State series and in two cases there were more than 600 riders. The reduced number of events over the year opened up the calendar for clubs so they could work on the grass roots of the sport. The number of Interclub events increased and the feedback from clubs has been very positive.

MIGHTY ELEVENS AND TEST TEAM

The Mighty Elevens and Test Team series run in conjunction with BMX New Zealand is extremely well organised and highly successful. The event nearly died around five years ago but has since been built up to a fantastic event with great tradition. The Test Team Managers have been working very hard with BMX NZ to standardise the way the event is run in both countries, a MOU (Memorandum Of Understanding) has been drawn up to provide consistency across Australia and New Zealand.

STATE TEAM

The newly introduced financial plan has been a huge success in providing the riders with the assistance needed to attend multiple key events in 2019, the selection criteria is based on performance and has also proven to be positive, BMXNSW will continue to develop both the criteria and the financial plan moving forward, ensuring the focus is placed on the riders

MERIT TEAM

The Board of BMXNSW have introduced a Merit Team, the team consisted of riders who are 9 – 13 years of age and achieved 1st, 2nd and 3rd in the BMXNSW State Series, the State Team Manager and Mentor with assistance from State Team athletes conducted a number of training/coaching days this year, the feedback received was very positive, riders are looking forward to achieving the required outcome and are keen to participant in the coming year





NSW STATE REPORT MARTIN WARD



FINANCE

This year marks the completion of a number of finance goals set for BMX NSW which include the following. 1. Implement a funding model for our State Team athletes to support the demands of the National Series and make the team stand-out across all states in Australia. 2. We moved to a single event finance model to improve revenue sharing between host clubs and the state. 3. We continue to make technology and equipment investments with a focus to make life easier for all volunteers. 4. Changed the rider contributions for the Test Team to better reflect to costs incurred by BMX NSW.

Martin Ward Chair BMX NSW





NT STATE REPORT KYLEE CARTER

BMX in the Northern Territory continues to grow with more events now than ever on the NT race calendar.

The BMXNT Grand Tour is in its second year of running and is proving to be very popular with younger riders who enjoy travelling around the Territory with their families and competing at the different tracks. The series has strengthened the BMXNT community by providing opportunities for riders and their families to engage with other club members and for some of our more experienced volunteers and officials to share their knowledge amongst other clubs upskilling their volunteers and officials, which is a fantastic outcome for the sport.

The Northern Territory Sports Awards were held in April recognising the achievements of athletes, coaches, sporting officials and volunteers. Satellite City BMX Club rider, Caitlin Jong, was awarded NT Junior Sportsperson of the Year which is awarded to a junior athlete who has achieved outstanding results in respect to their performances at an international and/or national level thanks to her performance at the 2018 BMX World Championships where she attained W5 in the 13 girls challenge class.

In June, the Satellite City BMX Club hosted the fourth stage of the BMX Australia National Series. Disappointingly, the event only attracted 171 riders despite the UCI points on offer. A fire threat in the surrounds of the precinct caused some delay to the event but it was otherwise successful with a number of local Members of the Legislative Assembly in attendance.

Highlighting another talented Territory rider, Jingili BMX Club's, Ian Orr, did an awesome job working his way through the motos to take out World 5 in the 14 Boys at the 2019 World Championships in Zolder, Belgium in July. The BMXNT Titles close out the NT race calendar for the year. This year the BMXNT Titles are hosted by the Jingili BMX Club in what will be their 40th year of racing which is a major milestone for the club. The event currently has some 248 entries registered from all five local clubs and a number of interstate clubs from WA, QLD, VIC, SA and ACT. The pre-event to the BMXNT Titles is the final round of the BMXNT Grand Tour which will also be hosted by Jingili BMX Club and will be sure to get riders ready for the major event.

Looking to the future, BMXNT has actively participated in the AusCycling workshops to ensure that our local clubs interests are protected and that they will continue to have representation at a state level under the proposed AusCycling model. BMXNT has promoted the AusCycling model and participated in the local roadshow to try and ensure clubs are informed of the opportunities that the model will open to the sport.

PARTICIPATION

There are currently 724 memberships held across the five clubs in the Northern Territory. Of which, 201 were female members representing 28% of the membership base. The net change in membership at this point in time is 390 members, with 704 new registrations offset by 305 non renewals which were largely in the Open license category (143 or 47%).

BMXNT kicked off the year by exhibiting at the Defence Community Organisation's Welcome to the Top End Expo for Defence Families at the Darwin Convention Centre providing another fantastic opportunity to interact with defence families and promote participation in the sport. This year the exhibit included a visual display which was a great draw card and conversation starter.

NT clubs also held several Ride in 2 BMX days throughout the year to try and increase the rate of participation in the sport.





NT STATE REPORT KYLEE CARTER

COACHING

There are currently 32 valid coaches across the five clubs in the NT with 11 at Jingili, 6 at Satellite City, 6 at Big Rivers, 5 at Red Centre and 4 at Nhulunbuy. The majority of the 32 coaches are club or beginner however, a large number of those are inactive in terms of actually delivering coaching sessions at their respective clubs.

BMXNT engaged Jade McPherson to deliver a number of coaching sessions to NT riders across all five clubs during the year. The clubs have also engaged coaches directly for their members on more than one occasion.

OFFICIATING

There are currently 72 valid Officials across the five club in the NT with 14 at Big Rivers, 22 at Jingili, 13 at Nhulunbuy, 5 at Red Centre and 18 at Satellite City.

State Officiating Director, Karolynn Maurice continues to be proactive in encouraging volunteers to take on the officiating pathway and this effort is evidenced by the increased number of Officials that the NT now has.

Throughout 2019, BMXNT continued to provide financial support to our Officials to attend the National Series events to gain greater exposure and experience.

Highlighting some of the NT's most dedicated Officials. Jingili BMX Club's, Jacqui Dobson, was awarded BMX Australia's 2019 Female Official of the Year.

CLUB DEVELOPMENT

During the year, BMXNT engaged Michael Connelly from CPR Group to undertake a facility network evaluation and committee governance training program at each of five clubs across the Territory. The aim of the project is to prepare a BMX Northern Territory Facility Network Evaluation Plan, to identify and prioritise BMX facility needs across the Northern Territory and to provide evidence-based, strategic guidance to improve the coordinated approach to facility development to cater to all levels of riders in the Northern Territory. In addition, the training and mentoring workshops provided education and tools to support good governance and legislative compliance to our club committees.

Over the past twelve months BMXNT has been proactive in delivering coaching courses as well as officiating courses to the clubs across the Territory to try and encourage more volunteers to become accredited. These courses are provided free of charge as an incentive to volunteers with the support of the Northern Territory Government's peak sporting body grant.

The BMXNT Grand Tour provides an opportunity for BMXNT to work hand in hand with each club to educate and upskill their volunteers and officials through the planning and delivery of their respective round.

The Barkly BMX Club in Tennant Creek completed their track build in September and they are largely on their way to becoming the NT's sixth affiliated club, which will see an additional round on the 2020 BMXNT Grand Tour series.

Looking forward to 2020, the focus will be on increasing grassroots participation and development for the longer term benefit of the sport.

Kylee Carter BMXNT Chairperson









QLD STATE REPORT JUANITA PATON

B

2019 has been a busy and rewarding year for BMX Qld, with the introduction of several new initiatives in the 2019 race season.

BMX Queensland hosted 4 state level events this year, which included our new UCI CI Queensland International Cup and BMXQ also introduced the new State Development Series to the 2019 program. The Queensland International Cup was successfully held on April 6th at the Brisbane Supercross track at Sleemans Sports Complex in Chandler with over 600 entries and supported by the BMX South Qld Shootout round. This event will be an annual event in conjunction with the Brisbane Cycling Festival.

The new redesigned State Development Series was run over 5 Regional events plus points being awarded for 3 State events being the Qld Country, Qld City and culminating at the Qld State Championships, eight events in total. The Series was well attended and sponsored by BMX Tracks Australia. Qld Clubs ran 46 regional events over 32 available weekends.

2019 BMXQ State Championships was held in Sarina, North Qld and was well attended with 920 entries. The Sarina BMX Club provided BMX Qld with a world class facility and the atmosphere and weather where perfect for a great event. A huge Thank You to all the volunteers, Club members and officials who made this event possible. Also a big thank you to our major sponsors.

The statewide Volunteer Support package conducted throughout Qld in conjunction with CPR is progressing well this year and is providing much needed support for BMXQ, Zones and club committees continuing in the club category and facility audit areas.

BMX Qld volunteers and officials have once again this year provided considerable support to the BMXA National Series and National Championships with most of the head roles at these events being filled by Qld volunteers. BMX Qld is very passionate about looking after their volunteers/ officials and support the officials' pathways. The One Cycle/ Aus Cycling concepts have taken up a lot of the last few months with workshops and roadshows and clarification of the voting process in Qld with our zones. The Qld vote will be conducted at the Nov 9th BMXQ Mid-Year conference.

Lastly, I would like to Thank the hardworking Board of BMX Qld past and present for their work and dedication to our sport, locally and nationally.

Thank You

Juanita Paton President BMX Queensland Inc





BMX AUSTRALIA ANNUAL REPORT - 2019

SA STATE REPORT CATHY ROSA

We have had a very busy year with the implementation of two new grants, one for Coaching and Officiating and one for High Performance. These grants have allowed us to expand our scope of support and are proving to be beneficial to riders, coaches and volunteers.

Our State Coach, Dino Rokov, attended all national series rounds as part of this funding, providing much needed support to our riders at all levels. This is the first full year of HP team completed, we have made changes to our operations to move the selection of riders from financial to calendar year. This fits better with the racing calendar for HP riders.

We had an exceptionally good showing at National Championships with 25% of our competitive class entries making Finals.... Including 7 National Champions and a further 8 making Podium.

We have continued to meet with Cycling SA and engaged in several formal and informal meetings and forums. I think we have all gained a better understanding of each other's structures and capabilities and have identified areas where we may be able to support each other.

It has been identified that a more structured mentoring/training program for officials would be beneficial in ensuring all are working at capacity with a solid understanding of the structure and rules. This provides consistency for the clubs and the riders. We have recently commenced a mentoring program for club level, utilising our National Officials. We are looking forward to reporting back next year as to the progress.







TAS STATE REPORT GRAHAM ROGERS



Following the surprise resignation of our President and Secretary in March following the State Titles it has been a slow process of rebuilding our State Board. As the then Vice President I stepped up into the position of President and Mrs Deborah Quill took on the role of Secretary whilst maintaining her role as Treasurer. As we were the only two remaining members of the Board, we approached Mr Stephen Van Anholt to fill the role of SOD in the interim giving us a quorum to be able to continue the business of BMX Tasmania. We were then able to advertise for the vacant positions - now filled by Mr Patrick Berry as Vice President and Mr Perry Karras as SOD. These positions were filled following a vote by the three Tasmanian clubs to avoid any conflict of interest by the remaining Board members (as we were few). We still have been unable to fill the vacant Treasurer's position but will continue to advertise and hope that it will be filed in the near future.

In the brief time that the new Board has been in place we have run three very successful rounds of the State Series and will be also running the 2019 State Coaching Clinic at the end of August. I feel the new Board has the necessary skills and experience to take BMX Tasmania into a new and exciting phase.

The Board then appointed Stephen Van Anholt as the State Training portfolio administrator which has enabled us to move forward with some muchneeded coaching and officials' courses.

The 2019 State Titles were run on the 9th and 10th of March following the need to change the date due to conflicting with the National Championships. These were very successful with both State and Interstate riders converging on the Launceston BMX Club Track for the event.

Wynyard BMX Park is undergoing a major track rebuild with a new start hill, gate and major alterations to the track. Due to uncooperative weather it has taken a little longer than expected to bring it to race standard but will be completed in time for the last round of the State Series later in the year and I'm sure it will be a fitting conclusion to our huge year of State events. Southern City BMX Club in Hobart is progressing with their major work as well in preparation for the National Series Round 6 on the 21st September. The track works will see a new start gate, bitumen corners and the installation of lights for night racing.

To compliment the National Series Round Southern City BMX Club are hosting the biggest prize pool event in Tasmanian history with their Clash 4 cash on the 22nd September - with a massive prize pool of \$10,000. This will be the biggest weekend of racing in Tasmania since the National Championships in 2002 and we are all very excited about the event.

Launceston BMX Club are also progressing with investigating funding opportunities to upgrade their track and we wish them the best of luck in their pursuits. Launceston BMX Club holds our highest member numbers in their region for the State and were very successful in hosting a National Series round last year.

As current President I feel the future of BMX Tasmania is looking promising and as our member numbers continue a steady upward trend myself and the BMX Tasmania Board look forward to the challenges to take our sport to the next level.

Graham Rogers President BMX Tasmania





VIC STATE REPORT CRAIG CAMPBELL

2018/19 has been another year of growth for BMX both on and off track. Increased numbers of riders and officials as well Bacchus Marsh BMX track being built after 9 years of hard work petitioning local government. We look forward to seeing the club and new members enjoying another great BMX facility in Victoria.

2018 State Titles in Warrnambool saw riders from across Australia and overseas enjoy not only the racing across the weekend, but the surrounding attractions along the shipwreck coast. 2019 BMX State Championships are being held in Casey November 22-24 which will include riders from across Australia and overseas, including the Thai National Team.

The Welcome to Victoria event in Shepparton prior to BMXA national championships was a success and gave riders an opportunity to ride the track prior to a great week of racing & also access to the 8m hill that Shepparton Council have added to the venue. We look forward to Shepparton hosting World Cup Round in February 2020.

Following years of Cycling Victoria conducting BMX events as part of their Victorian Schools Cycling Cup, 2019 has seen the inaugural BMX Victorian School Championships conducted across two days in Lilydale and Bendigo. With participation up over 400% on previous events, we look forward to the championships becoming an annual event providing another opportunity to ride.

BMX Victoria have been working to form partnerships focused on participation, in particular with Freestyle BMX ahead of its inclusion in the Tokyo 2020 Olympic Games. Our partnership with the YMCA Action Sports has 40 Freestyle participation events scheduled across the state up until March long weekend. We have also scheduled our first Freestyle State Titles on Sunday 1st December at Rampfest in Braybrook. As an organisation we have continued to work in closer consultation with clubs in establishing the strategic direction of BMX in Victoria and released our 2019-2022 Strategic Plan focusing on 'Growing BMX in Victoria'. We aim to provide opportunities for people to experience al styles of BMX, across all levels of the sport, in an inclusive environment throughout 2020.

Craig Campbell BMXV Manager







WA STATE REPORT WARREN EDWARDES

The 2018-2019 year was yet another busy year in BMX for Western Australia.

With a round of the BMXA National Series coming to WA in March 2019, the lead up to that event was a busy time for racing prior to then. State events and lots of practice at Westside BMX Club for WA riders. Having a round in WA gives riders the opportunity to race on their home soil, but also to race against some of the best riders in the country and not have to travel. Westside BMX Club was shining and got to showcase their track and newly built clubhouse facilities, it was a fantastic event.

DEVELOPMENT

BMXWA have supported 2 x Club Coaching old beginner coaching at clubs conducting coaching sessions around WA. With new requirements being introduced, we are planning a Level 1 course towards the end of 2019 or early 2020. We have also completed a State Level official's course during the year, with ongoing courses planned as required. We are very fortunate to have a fantastic group of officials in WA from Club level up to National Level that volunteer weekly at clubs, assist at State Super Series and some volunteer at National events.

Our focus is to continue to grow and build our official pool so we can maintain a wide spread of officials to assist with the ongoing running of events.

BMXWA continue to use the OSM online system to create a separate Volunteer Officials list for every event we run. The majority of volunteer roles are already filled prior to each event, which is fantastic and it is part of the qualifying process for our riders towards the end of series awards presentations. We also have the added bonus, with the introduction adding official volunteer roles into the OSM profile for each person at the end of each event. Records will be on hand for officials when it comes time for their re-accreditation. Volunteer recognition is very important and we continue to award one person each event with a voucher of thanks for assisting throughout the day. Each volunteer also goes into the draw to win their riders nominations fees paid for the following year. We also like to assist the clubs in recognising their Volunteer of the year by presenting an award and certificate to each clubs "Club Volunteer of the Year" at our end of season awards ceremony. This allows them to be recognised not only by their own clubs, but all other clubs in attendance as well.

EVENTS

With 10 rounds of the State Super Series nearly finished for another year, and planning underway for the next it is looking like being another busy year ahead. We would like to take this chance to thank each Club that hosts a round of the Super Series as we know how much work goes into maintaining the track and surrounds. Also thank you to all our volunteers, riders, parents and guardians it's a big year of racing around the State for everyone. Our Northwest Clubs have also completed their 4 round "Pilbara Crown" series this year with rider numbers increasing from the previous years.

State Championships for 2019 has been raced, with the event being held in the metro area at Southern Districts BMX Club in Medina. Riders ranging from Mini Wheelers to the 50+ class. The team at Southern Districts have put in an enormous amount of time and effort at the club to make it a standout Championships for everyone. We were also luck enough to secure a spot in the Channel 7 Christmas Pageant in December 2018, riders from various clubs were invited to take part and decorate their bikes for the occasion. Another great way to publicise BMX Racing.

The 2019 Super Series Awards Ceremony will be held in December with all BMX families and their riders invited to attend the yearly event.

We are looking forward to 2020, with 2 rounds of the UCI World Cups held on Australian soil at Shepparton in Victoria and Bathurst NSW at the end of January, and then into the year of racing both in WA and around Australia.



WA STATE REPORT WARREN EDWARDES

ELECTRONIC MEDIA

Continuing with the use of electronic media, BMXWA maintains Facebook as a key platform for member communication. To date we have 2050 likes to the page which is another increase from the same time last year with 1800. We continue to see the most popular following is from ages between 35-44 years of age. With 22% being female and 17% male.

The continued use of the BMXA App for smartphones has allowed members direct access to a range of details, including new or renewing membership, virtual licence cards, membership profiles, newly developed family membership linking, online event nomination and coach and official information.

Race day videos of the State Championships and Super Series are being posted on You Tube to the BMXWA Channel. Official photographs from BMXWA events for the 2019 season are available from ShoottoThrill Images Perth WA.

Finally a huge thank you to the board, volunteers, riders and parents/guardians for their continued support throughout the year.

Warren Edwardes President BMX Western Australia



PAGE 36







BMX AUSTRALIA FINANCIALS 2019



ABN 28 602 637 472

Financial Statements

For the Year Ended 30 June 2019

ABN 28 602 637 472

Contents

For the Year Ended 30 June 2019

	Page
Financial Statements	
Directors' Report	1
Auditor's Independence Declaration under Section 307C of the Corporations Act 2001	5
Statement of Surplus or Deficit and Other Comprehensive Income	6
Statement of Financial Position	7
Statement of Changes in Equity	8
Statement of Cash Flows	9
Notes to the Financial Statements	10
Directors' Declaration	24
Independent Audit Report	25

ABN 28 602 637 472

Directors' Report 30 June 2019

The directors present their report on BMX Australia Ltd for the financial year ended 30 June 2019.

(a) General information

Information on directors

All directors are non-executive directors. No director receives remuneration of any kind for their services as a director, in accordance with Section 5-27 of the club's constitution. As the company is limited by guarantee, no directors have any interests in shares.

The names of each person who has been a director during the year and to the date of this report are:

Darren Alomes	
Qualifications	- Adv Dip Inst Engineering, various IT industry qualifications, Justice of the Peace in South Australia
Experience	- 32 years Security / IT / Network Communications, 23 years Local Govt - IT Technology Management
Special responsibilities	- Technology, participation & engagement
Dale Percy	
Qualifications	- Business Management, Presenter and Assessor
Experience	- Business Owner
Special responsibilities	- Vice President BMXA
Katrina Harnwell	
Qualifications	- BEc, CA, MTax, GAICD
Experience	- Financial Services, Tax
Special responsibilities	- Finance and Governance
Martin Brown	
Experience	- Business management
Special responsibilities	- Technology and event administration
Paul Connors	
Qualifications	- Diploma Business Management
Experience	- 27 years Corporate Supply Chain Management
Special responsibilities	 National Officiating Director, UCI International BMX Commissaire
Emma Bognar	
Experience	- Large-scale contract management in the health sector
Special responsibilities	- National Officiating Director
Cameron Murray (appointed 24/11/18)	
Experience	- Workplace Trainer and Assessor
Special responsibilities	- National Level Official

ABN 28 602 637 472

Directors' Report

30 June 2019

(a) General information (cont'd)

Information on directors (cont'd)

Neil Cameron (resigned 24/11/18)	
Qualifications	- Diploma of Management, Diploma of Business (Microcomputing)
Experience	- 27 years IT technical support and management
Special responsibilities	- President

Directors have been in office since the start of the financial year to the date of this report unless otherwise stated.

Principal activities

To carry out the company's strategies and to achieve its short-term and long-term objectives, the principal activities of BMX Australia Ltd during the financial year are:

- Developing 'best practice' education to assist State Associations and Club to recruit and retain coaches, officials and volunteers.

- Promote and provide information to all members on development of appropriate policies and guidelines to ensure a safe, fair and ethical sporting culture at all levels.

- Work to improve the quality and quantity of BMX facilities across Australia in partnership with the State, Federal government and local council.

- Provide quality assured qualifications events for World Qualification and Olympic qualifications.

- Management and administration of BMX Australia High Performance Program to sit under BMX Australia.
- Introduce web based live streaming and television broadcasting of events.

- Enhance governance arrangements to increase Board and management effectiveness and accountability.

BMX Australia Ltd acquired the assets and all acitivities of its subsidiary (BMX Events Australia Pty Ltd) starting from 1 July 2018. The Company received a final dividend of \$277,094 from BMX Events on 30 April 2019 further to the voluntary deregistration of BMX Events.

Short term objectives

The Company's short term objectives are to:

- Provide a supportive framework for members to grow within the sport;
- Opportunities for participation and excellence;
- Pathways for all participants to enjoy the benefits of BMX.

ABN 28 602 637 472

Directors' Report 30 June 2019

(a) General information (cont'd)

Long term objectives

The Company's long term objectives are to:

- Create and nurture strong relationships;
- Create increased opportunities;
- Build high performance culture.

Strategy for achieving the objectives

To achieve these objectives, the Company has adopted the following strategies:

- Work on creating and maintaining strong relationships and commercial partnerships;
- Increase enjoyment and experience for all participants with improved BMX facilities and events;
- Improve financial sustainability, communications strategy and best practice.

Key performance indicators

BMX uses membership figures in total, state, product and gender to measure, analyse and monitor its performance. We also consider athletes ranking for both World Championships and the Olympics. There are also various financial ratios that we use to evaluate business performance.

Members' guarantee

BMX Australia Ltd is a company limited by guarantee. In the event of, and for the purpose of winding up of the company, the amount capable of being called up from each member and any person or association who ceased to be a member in the year prior to the winding up, is limited to \$1 for all members, subject to the provisions of the company's constitution.

At 30 June 2019 the collective liability of members was \$ 8 (2018: \$ 8).

Operating result

The surplus of the Company for the financial year after providing for income tax amounted to \$85,681(2018: \$(65,468)).

(b) Other items

Future developments and results

Likely developments in the operations of the Company and the expected results of those operations in future financial years have not been included in this report as the inclusion of such information is likely to result in unreasonable prejudice to the Company.

ABN 28 602 637 472

Directors' Report

30 June 2019

Meetings of directors

During the financial year, 10 meetings of directors (including committees of directors) were held. Attendances by each director during the year were as follows:

	Directors' Meetings		
	Number eligible to Number attend attende		
Darren Alomes	10	7	
Dale Percy	10	9	
Katrina Hamwell	10	8	
Neil Cameron (resigned 24/11/18)	4	4	
Martin Brown	10	9	
Paul Connors	10	10	
Emma Bognar	10	8	
Cameron Murray (appointed 24/11/18)	5	5	

Auditor's independence declaration

The lead auditor's independence declaration in accordance with section 307C of the *Corporations Act 2001*, for the year ended 30 June 2019 has been received and can be found on page 5 of the financial report.

Signed in accordance with a resolution of the Board of Directors:

Director:? ******* Darren Alomes

Director: A MANA Katrina Harnwell

Dated 14 October 2019

ABN 28 602 637 472



Auditor's Independence Declaration under Section 307C of the Corporations Act 2001 to the Directors of BMX Australia Ltd

We declare that, to the best of our knowledge and belief, during the year ended 30 June 2019, there have been:

- (i) no contraventions of the auditor independence requirements as set out in the *Corporations Act 2001* in relation to the audit; and
- (ii) no contraventions of any applicable code of professional conduct in relation to the audit.

Jelsens

Felsers Chartered Accountants

Steven Zabeti Partner

14 October 2019

Sydney

Level 6, 1 Chifley Square Sydney, New South Wales 2000 Australia Telephone + 61 2 8226 1655 Facsimile + 61 2 8226 1616 Web www.accru.com 5 Chartered Accountants + Business Advisors Sydney + Melbourne + Brisbane Perth + Adelaide + Hobart + Auckland

Accru Felsers is an autonomous and separately accountable member of Accru and CPA Associates International Inc. Liability limited by a scheme approved under Professional Standards Legislation.

ABN 28 602 637 472

Statement of Surplus or Deficit and Other Comprehensive Income For the Year Ended 30 June 2019

		2019	2018
	Note	\$	\$
Revenue	4	1,817,771	1,329,569
Other income	4	283,385	-
Consultancy and contractors		(185,417)	(191,555)
Depreciation and amortisation expense	5	(20,241)	(5,762)
Employee benefits expense	5	(522,284)	(452,054)
First aid and medical expense		(67,714)	-
Hire of equipment		(117,744)	-
Impairment losses	5	(1,740)	(273)
Insurance		(170,085)	(152,973)
IT expense		(30,750)	(21,430)
Lease expense	5	(46,650)	(44,855)
Merchandise		(49,952)	(1,113)
Prize money & awards		(181,250)	-
Travel and accommodation		(171,415)	(53,834)
TV & digital expense		(191,545)	(7,500)
Other expenses		(256,005)	(460,875)
Finance costs	5	(2,683)	(2,813)
Surplus / (deficit) for the year		85,681	(65,468)
Income tax expense	_	-	-
Surplus / (deficit) for the year	_	85,681	(65,468)
Other comprehensive income for the year, net of tax	_	-	-
Total comprehensive income for the year	=	85,681	(65,468)

The Company has not restated comparatives when initially applying AASB 9, the comparative information has been prepared under AASB 139 *Financial Instruments: Recognition and Measurement*.

ABN 28 602 637 472

Statement of Financial Position

30 June 2019

	Note	2019 \$	2018 \$
ASSETS			
CURRENT ASSETS			
Cash and cash equivalents	6	347,200	251,609
Trade and other receivables	7	91,713	33,410
Inventories	8	60,298	28,318
Other financial assets	9	1,185,103	1,000,000
Other assets	10	113,064	67,994
TOTAL CURRENT ASSETS	_	1,797,378	1,381,331
NON-CURRENT ASSETS	_		
Property, plant and equipment	11	99,052	12,945
Other assets	10	11,200	11,200
TOTAL NON-CURRENT ASSETS	_	110,252	24,145
TOTAL ASSETS	_	1,907,630	1,405,476
LIABILITIES			
CURRENT LIABILITIES			
Trade and other payables	12	161,197	71,603
Employee benefits	14	32,499	27,359
Other financial liabilities	13	321,739	-
TOTAL CURRENT LIABILITIES	_	515,435	98,962
TOTAL LIABILITIES	_	515,435	98,962
NET ASSETS	_	1,392,195	1,306,514
	_		
EQUITY			
Retained earnings	_	1,392,195	1,306,514
TOTAL EQUITY	=	1,392,195	1,306,514

The Company has not restated comparatives when initially applying AASB 9, the comparative information has been prepared under AASB 139 *Financial Instruments: Recognition and Measurement*.

ABN 28 602 637 472

Statement of Changes in Equity

For the Year Ended 30 June 2019

2019

	Retained Earnings	Total
	\$	\$
Balance at 1 July 2018	1,306,514	1,306,514
Surplus attributable to members of the parent entity	85,681	85,681
Balance at 30 June 2019	1,392,195	1,392,195

2018

	Retained Earnings Total		
	\$	\$	
Balance at 1 July 2017	1,371,982	1,371,982	
Surplus attributable to members of the parent entity	(65,468)	(65,468)	
Balance at 30 June 2018	1,306,514	1,306,514	

The Company has not restated comparatives when initially applying AASB 9, the comparative information has been prepared under AASB 139 Financial Instruments: Recognition and Measurement.

ABN 28 602 637 472

Statement of Cash Flows

For the Year Ended 30 June 2019

		2019	2018
	Note	\$	\$
CASH FLOWS FROM OPERATING ACTIVITIES:			
Receipts from customers		1,805,382	1,439,682
Payments to suppliers and employees		(1,724,715)	(1,535,293)
Interest received		26,583	15,207
Dividends received	_	277,094	-
Net cash provided by/(used in) operating activities	16	384,344	(80,404)
	_		
CASH FLOWS FROM INVESTING ACTIVITIES:			
Purchase of property, plant and equipment		(106,348)	(2,520)
Payment for held-to-maturity investments		(185,103)	(1,000,000)
Net cash used by investing activities	_	(291,451)	(1,002,520)
	_	()	(1,00-,0-0)
CASH FLOWS FROM FINANCING ACTIVITIES:			
Proceeds from related entity		2,698	32,327
Net cash provided by financing activities	-	2,698	32,327
	-	2,000	52,521
Net increase/(decrease) in cash and cash equivalents held		95,591	(1,050,597)
Cash and cash equivalents at beginning of year		251,609	1,302,206
Cash and cash equivalents at end of financial year	6	347,200	251,609
	-		

ABN 28 602 637 472

Notes to the Financial Statements For the Year Ended 30 June 2019

The financial report covers BMX Australia Ltd as an individual entity. BMX Australia Ltd is a not-for-profit Company limited by guarantee, incorporated and domiciled in Australia.

The functional and presentation currency of BMX Australia Ltd is Australian dollars.

Comparatives are consistent with prior years, unless otherwise stated.

When required by Accounting Standards, comparative figures have been adjusted to conform to changes in presentation for the current financial year.

1 Basis of Preparation

In the Directors opinion, the Company is not a reporting entity since there are unlikely to exist users of the financial statements who are not able to command the preparation of reports tailored so as to satisfy specifically all of their information needs. This special purpose financial report has been prepared to meet the reporting requirements of the *Corporations Act 2001*.

The financial statements have been prepared in accordance with the recognition and measurement requirements of the Australian Accounting Standards and Accounting Interpretations, and the disclosure requirements of AASB 101 *Presentation of Financial Statements*, AASB 107 *Statement of Cash Flows*, AASB 108 *Accounting Policies*, *Changes in Accounting Estimates and Errors* and AASB 1054 *Australian Additional Disclosures*.

2 Change in Accounting Policy

Financial Instruments - Adoption of AASB 9

The Company has adopted AASB 9 *Financial Instruments* for the first time in the current year with a date of initial adoption of 1 July 2017.

As part of the adoption of AASB 9, the Company adopted consequential amendments to other accounting standards arising from the issue of AASB 9 as follows:

- AASB 101 *Presentation of Financial Statements* requires the impairment of financial assets to be presented in a separate line item in the statement of surplus or deficit and other comprehensive income. In the comparative year, this information was presented as part of other expenses.
- AASB 7 *Financial Instruments: Disclosures* requires amended disclosures due to changes arising from AASB 9, this disclosures have been provided for the current year.

The key changes to the Company's accounting policy and the impact on these financial statements from applying AASB 9 are described below.

Changes in accounting policies resulting from the adoption of AASB 9 have been applied retrospectively except the Company has not restated any amounts relating to classification and measurement requirements including impairment which have been applied from 1 July 2018.

ABN 28 602 637 472

Notes to the Financial Statements

For the Year Ended 30 June 2019

2 Change in Accounting Policy (cont'd)

Financial Instruments - Adoption of AASB 9 (cont'd)

Classification of financial assets

The financial assets of the Company have been reclassified into one of the following categories on adoption of AASB 9 based on primarily the business model in which a financial asset is managed and its contractual cash flow characteristics:

- Measured at amortised cost
- Fair value through profit or loss (FVTPL)
- Fair value through other comprehensive income debt instruments (FVOCI debt)
- Fair value through other comprehensive income equity instruments (FVOCI equity).

Impairment of financial assets

The incurred loss model from AASB 139 has been replaced with an expected credit loss model in AASB 9 for assets measured at amortised cost, contract assets and fair value through other comprehensive income. This has resulted in the earlier recognition of credit loss (bad debt provisions).

Classification of financial assets and financial liabilities

The table below illustrates the classification and measurement of financial assets and liabilities under AASB 9 and AASB 139 at the date of initial application.

	Classification under AASB 139	Classification under AASB 9	Carrying amount under AASB 139	Reclassific- ation	Re- measurem e-nts	Carrying amount under AASB 9
	Note		\$	\$	\$	\$
Financial assets						
Trade and other receivables	Loans and receivables	Amortised cost	33,410	-	-	-
Cash and cash equivalents	Loans and receivables	Amortised cost	251,609	-	-	251,609
Term deposits	Held to maturity	Amortised cost	1,000,000	-	-	1,000,000
Total financial assets			1,285,019	-	-	1,251,609
Financial liabilities						
Trade payables	Other financial liabilities	Other financial liabilities	11,083	-	-	11,083

ABN 28 602 637 472

Notes to the Financial Statements

For the Year Ended 30 June 2019

3 Summary of Significant Accounting Policies

(a) Revenue and other income

Revenue is recognised when the amount of the revenue can be measured reliably, it is probable that economic benefits associated with the transaction will flow to the Company and specific criteria relating to the type of revenue as noted below, has been satisfied.

Revenue is measured at the fair value of the consideration received or receivable and is presented net of returns, discounts and rebates.

All revenue is stated net of the amount of goods and services tax (GST).

Grant revenue

Grant revenue is recognised in the statement of surplus or deficit and other comprehensive income when the Company obtains control of the grant, it is probable that the economic benefits gained from the grant will flow to the entity and the amount of the grant can be measured reliably.

When grant revenue is received whereby the Company incurs an obligation to deliver economic value directly back to the contributor, this is considered a reciprocal transaction and the grant revenue is recognised in the statement of financial position as a liability until the service has been delivered to the contributor, otherwise the grant is recognised as income on receipt.

BMX Australia Ltd receives non-reciprocal contributions of assets from the government and other parties for zero or a nominal value. These assets are recognised at fair value on the date of acquisition in the statement of financial position, with a corresponding amount of income recognised in the statement of surplus or deficit and other comprehensive income.

Interest revenue

Interest is recognised using the effective interest method.

Subscriptions

Revenue from the provision of membership subscriptions is recognised on a straight line basis over the financial year.

Other income

Other income is recognised on an accruals basis when the Company is entitled to it.

(b) Income Tax

The Company is exempt from income tax under Division 50-45 of the Income Tax Assessment Act 1997.

(c) Goods and services tax (GST)

Revenue, expenses and assets are recognised net of the amount of goods and services tax (GST), except where the amount of GST incurred is not recoverable from the Australian Taxation Office (ATO).

ABN 28 602 637 472

Notes to the Financial Statements

For the Year Ended 30 June 2019

3 Summary of Significant Accounting Policies (cont'd)

(c) Goods and services tax (GST) (cont'd)

Receivables and payable are stated inclusive of GST.

Cash flows in the statement of cash flows are included on a gross basis and the GST component of cash flows arising from investing and financing activities which is recoverable from, or payable to, the taxation authority is classified as operating cash flows.

(d) Cash and cash equivalents

Cash and cash equivalents comprises cash on hand, demand deposits and short-term investments which are readily convertible to known amounts of cash and which are subject to an insignificant risk of change in value.

(e) Inventories

Inventories acquired at no cost, or for nominal consideration are valued at the current replacement cost as at the date of acquisition, which is the deemed cost.

(f) Property, plant and equipment

Each class of property, plant and equipment is carried at cost or fair value less, where applicable, any accumulated depreciation and impairment.

Plant and equipment

Plant and equipment are measured using the cost model.

Depreciation

Property, plant and equipment, excluding freehold land, is depreciated on a straight-line basis over the assets useful life to the Company, commencing when the asset is ready for use.

The depreciation rates used for each class of depreciable asset are shown below:

Fixed asset class	Depreciation rate
Plant and Equipment	10-33%

At the end of each annual reporting period, the depreciation method, useful life and residual value of each asset is reviewed. Any revisions are accounted for prospectively as a change in estimate.

(g) Financial instruments

For comparative year

Financial instruments are recognised initially using trade date accounting, i.e. on the date that the Company becomes party to the contractual provisions of the instrument.

ABN 28 602 637 472

Notes to the Financial Statements

For the Year Ended 30 June 2019

3 Summary of Significant Accounting Policies (cont'd)

(g) Financial instruments (cont'd)

On initial recognition, all financial instruments are measured at fair value plus transaction costs (except for instruments measured at fair value through profit or loss where transaction costs are expensed as incurred).

Financial Assets

Financial assets are divided into the following categories which are described in detail below:

- loans and receivables;
- held-to-maturity investments.

Financial assets are assigned to the different categories on initial recognition, depending on the characteristics of the instrument and its purpose. A financial instrument's category is relevant to the way it is measured and whether any resulting income and expenses are recognised in profit or loss or in other comprehensive income.

All income and expenses relating to financial assets are recognised in the statement of surplus or deficit and other comprehensive income in the 'finance income' or 'finance costs' line item respectively.

Loans and receivables

Loans and receivables are non-derivative financial assets with fixed or determinable payments that are not quoted in an active market. They arise principally through the provision of goods and services to customers but also incorporate other types of contractual monetary assets.

After initial recognition these are measured at amortised cost using the effective interest method, less provision for impairment. Any change in their value is recognised in profit or loss.

The Company's trade and other receivables fall into this category of financial instruments.

In some circumstances, the Company renegotiates repayment terms with customers which may lead to changes in the timing of the payments, the Company does not necessarily consider the balance to be impaired, however assessment is made on a case-by-case basis.

Held-to-maturity investments

Held-to-maturity investments are non-derivative financial assets with fixed or determinable payments and fixed maturity. Investments are classified as held-to-maturity if it is the intention of the Company's management to hold them until maturity.

Held-to-maturity investments are subsequently measured at amortised cost using the effective interest method, with revenue recognised on an effective yield basis. In addition, if there is objective evidence that the investment has been impaired, the financial asset is measured at the present value of estimated cash flows. Any changes to the carrying amount of the investment are recognised in profit or loss.

ABN 28 602 637 472

Notes to the Financial Statements

For the Year Ended 30 June 2019

3 Summary of Significant Accounting Policies (cont'd)

(g) Financial instruments (cont'd)

Financial liabilities

Financial liabilities are classified as either financial liabilities 'at fair value through profit or loss' or other financial liabilities depending on the purpose for which the liability was acquired.

The Company's financial liabilities include borrowings, trade and other payables (including finance lease liabilities), which are measured at amortised cost using the effective interest rate method.

Impairment of financial assets

At the end of the reporting period the Company assesses whether there is any objective evidence that a financial asset or group of financial assets is impaired.

Financial assets at amortised cost

If there is objective evidence that an impairment loss on financial assets carried at amortised cost has been incurred, the amount of the loss is measured as the difference between the asset's carrying amount and the present value of the estimated future cash flows discounted at the financial assets original effective interest rate.

Impairment on loans and receivables is reduced through the use of allowance accounts, all other impairment losses on financial assets at amortised cost are taken directly to the asset.

Subsequent recoveries of amounts previously written off are credited against other expenses in profit or loss.

For current year

Financial instruments are recognised initially on the date that the Company becomes party to the contractual provisions of the instrument.

On initial recognition, all financial instruments are measured at fair value plus transaction costs (except for instruments measured at fair value through profit or loss where transaction costs are expensed as incurred).

Financial assets

All recognised financial assets are subsequently measured in their entirety at either amortised cost or fair value, depending on the classification of the financial assets.

Classification

On initial recognition, the Company classifies its financial assets into the following categories, those measured at:

amortised cost

ABN 28 602 637 472

Notes to the Financial Statements

For the Year Ended 30 June 2019

3 Summary of Significant Accounting Policies (cont'd)

(g) Financial instruments (cont'd)

Financial assets (cont'd)

Financial assets are not reclassified subsequent to their initial recognition unless the Company changes its business model for managing financial assets.

Amortised cost

Assets measured at amortised cost are financial assets where:

- the business model is to hold assets to collect contractual cash flows; and
- the contractual terms give rise on specified dates to cash flows are solely payments of principal and interest on the principal amount outstanding.

The Company's financial assets measured at amortised cost comprise trade and other receivables and cash and cash equivalents in the statement of financial position.

Subsequent to initial recognition, these assets are carried at amortised cost using the effective interest rate method less provision for impairment.

Interest income, foreign exchange gains or losses and impairment are recognised in profit or loss. Gain or loss on derecognition is recognised in profit or loss.

Impairment of financial assets

Impairment of financial assets is recognised on an expected credit loss (ECL) basis for the following assets:

financial assets measured at amortised cost

When determining whether the credit risk of a financial assets has increased significant since initial recognition and when estimating ECL, the Company considers reasonable and supportable information that is relevant and available without undue cost or effort. This includes both quantitative and qualitative information and analysis based on the Company's historical experience and informed credit assessment and including forward looking information.

The Company uses the presumption that an asset which is more than 30 days past due has seen a significant increase in credit risk.

The Company uses the presumption that a financial asset is in default when:

- the other party is unlikely to pay its credit obligations to the Company in full, without recourse to the Company to actions such as realising security (if any is held); or
- the financial assets is more than 90 days past due.

ABN 28 602 637 472

Notes to the Financial Statements

For the Year Ended 30 June 2019

3 Summary of Significant Accounting Policies (cont'd)

(g) Financial instruments (cont'd)

Financial assets (cont'd)

Credit losses are measured as the present value of the difference between the cash flows due to the Company in accordance with the contract and the cash flows expected to be received. This is applied using a probability weighted approach.

Trade receivables

Impairment of trade receivables have been determined using the simplified approach in AASB 9 which uses an estimation of lifetime expected credit losses. The Company has determined the probability of non-payment of the receivable and multiplied this by the amount of the expected loss arising from default.

The amount of the impairment is recorded in a separate allowance account with the loss being recognised in finance expense. Once the receivable is determined to be uncollectable then the gross carrying amount is written off against the associated allowance.

Where the Company renegotiates the terms of trade receivables due from certain customers, the new expected cash flows are discounted at the original effective interest rate and any resulting difference to the carrying value is recognised in profit or loss.

Other financial assets measured at amortised cost

Impairment of other financial assets measured at amortised cost are determined using the expected credit loss model in AASB 9. On initial recognition of the asset, an estimate of the expected credit losses for the next 12 months is recognised. Where the asset has experienced significant increase in credit risk then the lifetime losses are estimated and recognised.

Financial liabilities

The Company measures all financial liabilities initially at fair value less transaction costs, subsequently financial liabilities are measured at amortised cost using the effective interest rate method.

The financial liabilities of the Company comprise trade payables.

(h) Impairment of non-financial assets

At the end of each reporting period the Company determines whether there is an evidence of an impairment indicator for non-financial assets.

Where an indicator exists and regardless for indefinite life intangible assets and intangible assets not yet available for use, the recoverable amount of the asset is estimated.

Where assets do not operate independently of other assets, the recoverable amount of the relevant cashgenerating unit (CGU) is estimated.

ABN 28 602 637 472

Notes to the Financial Statements

For the Year Ended 30 June 2019

3 Summary of Significant Accounting Policies (cont'd)

(h) Impairment of non-financial assets (cont'd)

The recoverable amount of an asset or CGU is the higher of the fair value less costs of disposal and the value in use. Value in use is the present value of the future cash flows expected to be derived from an asset or cash-generating unit.

Where the recoverable amount is less than the carrying amount, an impairment loss is recognised in profit or loss.

Reversal indicators are considered in subsequent periods for all assets which have suffered an impairment loss.

(i) Leases

Lease payments for operating leases, where substantially all of the risks and benefits remain with the lessor, are charged as expenses on a straight-line basis over the life of the lease term.

Lease incentives under operating leases are recognised as a liability and amortised on a straight-line basis over the life of the lease term.

(j) Employee benefits

Provision is made for the Company's liability for employee benefits arising from services rendered by employees to the end of the reporting period. Employee benefits that are expected to be wholly settled within one year have been measured at the amounts expected to be paid when the liability is settled.

Employee benefits expected to be settled more than one year after the end of the reporting period have been measured at the present value of the estimated future cash outflows to be made for those benefits. In determining the liability, consideration is given to employee wage increases and the probability that the employee may satisfy vesting requirements. Cashflows are discounted using market yields on high quality corporate bond rates incorporating bonds rated AAA or AA by credit agencies, with terms to maturity that match the expected timing of cashflows. Changes in the measurement of the liability are recognised in profit or loss.

4 Revenue and Other Income

Revenue from continuing operations

	2019 \$	2018 \$
Operating revenue		-
- sale of services	514,053	329,905
- member subscriptions	809,541	931,690
	1,323,594	1,261,595

ABN 28 602 637 472

Notes to the Financial Statements

For the Year Ended 30 June 2019

4 Revenue and Other Income (cont'd)

	2019	2018
	\$	\$
Other revenue		
- Proshop & team tents	20,022	-
- Merchandise sales	46,053	-
- Sundry income	919	619
- Travel recharges	15,911	3,116
- Insurance recovery	56,439	49,032
- Interest income	26,583	15,207
- Sponsorships & grants	328,250	-
	494,177	67,974
Total Revenue	1,817,771	1,329,569

	2019	2018
	\$	\$
Other Income		
- dividend income	277,094	-
- other income	6,291	-
	283,385	-

5 Result for the Year

The result for the year includes the following specific expenses:

	2019	2018
	\$	\$
Other expenses:		
Employee benefit expenses including superannuation	522,284	452,054
Depreciation expenses	20,241	5,762
Finance costs	2,683	2,813
Superannuation contributions	44,599	37,287
Impairment of receivables:		
- Bad debts	1,740	273
Total impairment of receivables	1,740	273
Rental expense on operating leases:		
- Minimum lease payments	46,650	44,855

ABN 28 602 637 472

Notes to the Financial Statements

For the Year Ended 30 June 2019

6	Cash and Cash Equivalents	

0	Cash and Cash Equivalents	2019	2018
		\$	\$
	Cash on hand	620	-
	Bank balances	346,580	251,609
	=	347,200	251,609
7	Trade and Other Receivables		
		2019	2018
		\$	\$
	CURRENT		
	Trade receivables	87,614	21,717
	Provision for impairment	(800)	(800)
		86,814	20,917
	Other receivables	630	2,698
	Interest receivable	4,269	9,795
	Total current trade and other receivables	91,713	33,410
8	Inventories		
		2019	2018
		\$	\$
	CURRENT		
	At cost:		
	Merchandise on hand	60,298	28,318
	Write downs of inventories to net realisable value during the year were \$ NIL (2018: \$ N	IL).	
9	Other Financial Assets		
		2019	2018
		\$	\$
	CURRENT		
	Term Deposit	1,185,103	1,000,000

ABN 28 602 637 472

Notes to the Financial Statements

For the Year Ended 30 June 2019

10 Other Assets

		2019	2018
		\$	\$
	CURRENT		
	Prepayments	113,064	67,994
	NON-CURRENT		
	Bonds and deposits	11,200	11,200
11	Property, plant and equipment		
	PLANT AND EQUIPMENT		
	Plant and equipment		
	At cost	231,050	124,702
	Accumulated depreciation	(131,998)	(111,757)
	Total plant and equipment	99,052	12,945
12	Trade and Other Payables		
		2019	2018
		\$	\$
	Current		
	Trade payables	55,651	11,083
	GST payable	41,121	15,942
	Sundry payables and accrued expenses	55,236	44,578
	Other payables	9,189	-
		161,197	71,603

Trade and other payables are unsecured, non-interest bearing and are normally settled within 30 days. The carrying value of trade and other payables is considered a reasonable approximation of fair value due to the short-term nature of the balances.

13 Other Financial Liabilities

	2019	2018
	\$	\$
CURRENT		
Amounts received in advance	321,739	-

ABN 28 602 637 472

Notes to the Financial Statements

For the Year Ended 30 June 2019

14 Employee Benefits

15

		2019	2018
		\$	\$
Current liabilities			
Provision for employe	e benefits	32,499	27,359
		32,499	27,359
Capital and Leasing	Commitments		
(a) Operating Lea	ses	2010	2040
		2019	2018
		\$	\$
	e commitments ne financial statements:		
- not later than	one year	48,438	46,575
- between one	year and five years	6,084	54,522
		54,522	101,097

The property lease for the Alexandria office is a non-cancellable lease which commenced on 14 August 2017, with a three-year term, with rent payable monthly in advance. Contingent rental provisions within the lease agreement require that the minimum lease payments shall be increased by 4% per annum. Balances exclude GST.

16 Cash Flow Information

(a) Reconciliation of cash

	2019	2018
	\$	\$
Cash at the end of the financial year as shown in the statement of cash flows is reconciled to items in the statement of financial position as follows:		
Bank balances	346,580	251,609
Cash on hand	620	-
	347,200	251,609

ABN 28 602 637 472

Notes to the Financial Statements

For the Year Ended 30 June 2019

16 Cash Flow Information (cont'd)

(b) Reconciliation of result for the year to cashflows from operating activities

Reconciliation of net income to net cash provided by operating activities:

reconciliation of her moone to her bash provided by operating addivides.	2019	2018
	\$	\$
Surplus for the year	85,681	(65,468)
Non-cash flows in surplus:		
- depreciation	20,241	5,762
Changes in assets and liabilities:		
- (increase)/decrease in trade and other receivables	(61,001)	(840)
- (increase)/decrease in prepayments	(45,070)	(4,283)
- (increase)/decrease in inventories	(31,980)	40,879
- increase/(decrease) in trade and other payables	89,594	19,192
- increase/(decrease) in other liabilities	321,739	(83,899)
- increase/(decrease) in provisions	5,140	8,253
Cashflows from operations	384,344	(80,404)

17 Events after the end of the Reporting Period

No matters or circumstances have arisen since the end of the financial year which significantly affected or may significantly affect the operations of the Company, the results of those operations or the state of affairs of the Company in future financial years.

18 Statutory Information

The registered office and principal place of business of the company is: BMX Australia Ltd Unit 12, 56 O'Riordan Street Alexandria NSW 2015

ABN 28 602 637 472

Directors' Declaration

The directors have determined that the Company is not a reporting entity and that these special purpose financial statements should be prepared in accordance with the accounting policies described in Note 3 of the financial statements.

The directors of the Company declare that:

- The financial statements and notes, as set out on pages 6 to 23, are in accordance with the Corporations Act 2001 1. and:
 - (a) comply with Australian Accounting Standards as stated in Note 1; and
 - give a true and fair view of the financial position as at 30 June 2019 and of the performance for the year ended on (b) that date of is in accordance with the accounting policy described in Note 3 of the financial statements.
- In the directors' opinion, there are reasonable grounds to believe that the Company will be able to pay its debts as and 2. when they become due and payable.

This declaration is made in accordance with a resolution of the Board of Directors.

Director **Darren Alomes**

Director MANN

Katrina Harnwell

Dated 14 October 2019



Independent Audit Report to the members of BMX Australia Ltd

Report on the Audit of the Financial Report

Opinion

We have audited the accompanying financial report, being a special purpose financial report of BMX Australia Ltd (the Company), which comprises the statement of financial position as at 30 June 2019, the statement of surplus or deficit and other comprehensive income, the statement of changes in equity and the statement of cash flows for the year then ended, and notes to the financial statements, including a summary of significant accounting policies, and the directors' declaration.

In our opinion, the accompanying financial report of the Company is in accordance with the *Corporations Act 2001*, including:

- (i) giving a true and fair view of the Company's financial position as at 30 June 2019 and of its financial performance for the year ended; and
- (ii) complying with Australian Accounting Standards to the extent described in Note 1 and the *Corporations Regulations* 2001.

Basis for Opinion

We conducted our audit in accordance with Australian Auditing Standards. Our responsibilities under those standards are further described in the *Auditor's Responsibilities for the Audit of the Financial Report* section of our report. We are independent of the Company in accordance with the auditor independence requirements of the *Corporations Act 2001* and the ethical requirements of the Accounting Professional and Ethical Standards Board's APES 110 *Code of Ethics for Professional Accountants* (the Code) that are relevant to our audit of the financial report in Australia. We have also fulfilled our other ethical responsibilities in accordance with the Code.

We confirm that the independence declaration required by the *Corporations Act 2001*, which has been given to the directors of the Company, would be in the same terms if given to the directors as at the time of this auditor's report.

We believe that the audit evidence we have obtained is sufficient and appropriate to provide a basis for our opinion.

Emphasis of Matter - Basis of Accounting

We draw attention to Note 1 to the financial report, which describes the basis of accounting. The financial report has been prepared for the purpose of fulfilling the directors' financial reporting responsibilities under the *Corporations Act 2001*. As a result, the financial report may not be suitable for another purpose. Our opinion is not modified in respect of this matter.

Responsibilities of Directors for the Financial Report

The directors of the Company are responsible for the preparation of the financial report that gives a true and fair view and have determined that the basis of preparation described in Note 1 to the financial report is appropriate to meet the requirements of the *Corporations Act 2001* and is appropriate to meet the needs of the members. The directors' responsibility also includes such internal control as the directors determine necessary to enable the preparation of a financial report that gives a true and fair view and is free from material misstatement, whether due to fraud or error.

In preparing the financial report, the directors are responsible for assessing the Company's ability to continue as a going concern, disclosing, as applicable, matters related to going concern and using the going concern basis of accounting unless the directors either intend to liquidate the Company or to cease operations, or have no realistic alternative but to do so.

Those charged with governance are responsible for overseeing the Company's financial reporting process.

Level 6, 1 Chifley Square Sydney, New South Wales 2000 Australia Telephone + 61 2 8226 1655 Facsimile + 61 2 8226 1616 Web www.accru.com Chartered Accountants + Business Advisors Sydney + Melbourne + Brisbane Perth + Adelaide + Hobart + Auckland

25



Independent Audit Report to the members of BMX Australia Ltd

Auditor's Responsibilities for the Audit of the Financial Report

Our objectives are to obtain reasonable assurance about whether the financial report as a whole is free from material misstatement, whether due to fraud or error, and to issue an auditor's report that includes our opinion. Reasonable assurance is a high level of assurance, but is not a guarantee that an audit conducted in accordance with Australian Auditing Standards will always detect a material misstatement when it exists. Misstatements can arise from fraud or error and are considered material if, individually or in the aggregate, they could reasonably be expected to influence the economic decisions of users taken on the basis of the financial report.

As part of an audit in accordance with the Australian Auditing Standards, we exercise professional judgement and maintain professional scepticism throughout the audit. We also:

- Identify and assess the risks of material misstatement of the financial report, whether due to fraud or error, design and perform audit procedures responsive to those risks, and obtain audit evidence that is sufficient and appropriate to provide a basis for our opinion. The risk of not detecting a material misstatement resulting from fraud is higher than for one resulting from error, as fraud may involve collusion, forgery, intentional omissions, misrepresentations, or the override of internal control.
- Obtain an understanding of internal control relevant to the audit in order to design audit procedures that are appropriate in the circumstances, but not for the purpose of expressing an opinion on the effectiveness of the Company's internal control.
- Evaluate the appropriateness of accounting policies used and the reasonableness of accounting estimates and related disclosures made by the directors.
- Conclude on the appropriateness of the directors' use of the going concern basis of accounting and, based on the audit evidence obtained, whether a material uncertainty exists related to events or conditions that may cast significant doubt on the Company's ability to continue as a going concern. If we conclude that a material uncertainty exists, we are required to draw attention in our auditor's report to the related disclosures in the financial report or, if such disclosures are inadequate, to modify our opinion. Our conclusions are based on the audit evidence obtained up to the date of our auditor's report. However, future events or conditions may cause the Company to cease to continue as a going concern.
- Evaluate the overall presentation, structure and content of the financial report, including the disclosures, and whether the financial report represents the underlying transactions and events in a manner that achieves fair presentation.

We communicate with the directors regarding, among other matters, the planned scope and timing of the audit and significant audit findings, including any significant deficiencies in internal control that we identify during our audit.

Level 6, 1 Chifley Square Sydney, New South Wales 2000 Australia Telephone + 61 2 8226 1655 Facsimile + 61 2 8226 1616 Web www.accru.com Chartered Accountants + Business Advisors Sydney + Melbourne + Brisbane Perth + Adelaide + Hobart + Auckland

26

Accru Felsers is an autonomous and separately accountable member of Accru and CPA Associates International Inc. Liability limited by a scheme approved under Professional Standards Legislation.



Independent Audit Report to the members of BMX Australia Ltd

We also provide the directors with a statement that we have complied with relevant ethical requirements regarding independence, and to communicate with them all relationships and other matters that may reasonably be thought to bear on our independence, and where applicable, related safeguards.

Jelsens

Felsers Chartered Accountants

Steven Zabeti Partner

Sydney 14 October 2019

Level 6, 1 Chifley Square Sydney, New South Wales 2000 Australia Telephone + 61 2 8226 1655 Facsimile + 61 2 8226 1616 Web www.accru.com 27 Chartered Accountants + Business Advisors Sydney + Melbourne + Brisbane Perth + Adelaide + Hobart + Auckland

Accru Felsers is an autonomous and separately accountable member of Accru and CPA Associates International Inc. Liability limited by a scheme approved under Professional Standards Legislation.